Facilities Key Performance Indicators

Northwestern

August 15, 2018

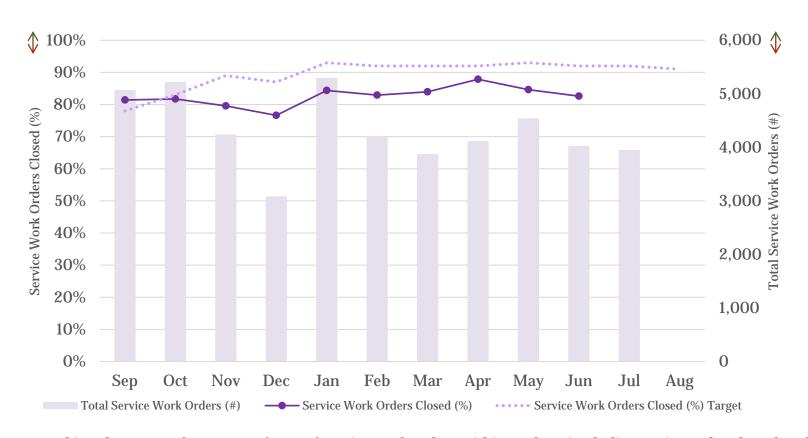
Facilities Key Volume Indicators

Key Volume	Facilities	Change	Evanston Chicago	
Full Time Equivalent (FTE)	351	-39	284	67
Acres	296	0	281	15
Buildings	222	0	204	18
Square Feet	15.6M	0.0M	10.6M	5.0M
Number of Open Projects	84	-14	64	20
Design	27	-12	20	7
Construction	32	-1	23	9
Punchlist	7	2	5	2
Closeout	18	-3	16	2
Value of Open Projects	\$1.7B	-\$0.7B	\$1.1B	\$0.6B
Design	0.4B	-\$0.1B	\$0.3B	0.1B
Construction	\$1.0B	-\$0.2B	\$0.5B	\$0.5B
Punchlist	\$0.0B	-\$0.3B	\$7.9M	\$3.9M
Closeout	\$0.3B	-\$0.1B	\$337.2M	\$0.1M
Work Orders Per Reporting Month	5,580	-2.8%	4,197	1,383
Work Orders Per Rolling 12 Months	76,057	0.0%	58,416	17,641
Operations and Maintenance	\$59.6M	\$0.0M	\$40.9M	\$18.7M

Key Performance Indicators

Slide #	KPI Description	Annual Goal	Jul-18 Goal	Actual	Trend
3	SD1. Service Request Closure	90%	92%	83%	-2%
4	SD2. Preventative Maintenance Closure	75%	74%	96%	6 %
5	SD3. Proactivity: Facilities Identified Work Orders	30%	30%	31%	0%
6	LO1. Common Space Program	10%	5%	8 %	0%
7	LO2. Facilities Connect Implementation	90%	88%	77%	0%
8	LO3. Engagement: Sustainability Outreach	15%	14%	15 %	0%
9	CE1. Energy Use Intensity (kBtu/SF)	-5%	-5%	-2%	2%
10	CE2. Recordable Injury Incident Rate	2.90	2.90	3.68	0.60
11	CE3. Injury-Related Lost Workday Rate	1.34	1.34	1.41	8 0.57
12	CE4. Waste Diversion Rate	42%	42%	40 %	2 %
13	CE5. Overtime	<5%	<5%	7 %	0%
14	CE6. Minority and Female Enterprise Use	TBD	TBD	Discontinue	TBD
15	CE7. Local Business Enterprise Use	TBD	TBD	Discontinue	TBD
16	CE8. Evanston Resident Employment	5%	5%	2%	0%
17	F1. Capital Project Cash Flow Execution	+/-2%	+/-2%	-4%	1 %
18	F2. Facilities Operating Budget Execution	+/-1%	+/-1%	-2%	0%
19	F3. Utility Commodity Budget Execution	+/-5%	+/-5%	-11%	0%
20	F4. Invoices: Number of Days to Pay	90%	90%	8 78%	3%

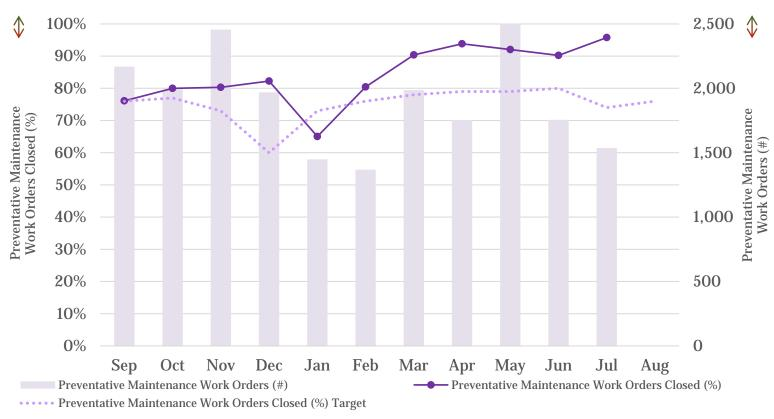
SD1. Service Request Closure



- KPI goal is to have a yearly average of 90% of service work orders within 30 days (excluding project-related work orders)
- f(staffing, contracted services, seasonal work order volume variations, closeout procedures, service provider productivity, parts/material availability, accessibility of work areas/equipment)
- Initiatives: increase functionality of mobile technology; plan and schedule work order assignments including estimator and kitter functions; adjust staffing levels to reflect workload; increase service provider productivity rates
- Facilities Leader: James McKinney and Nadia Jackson

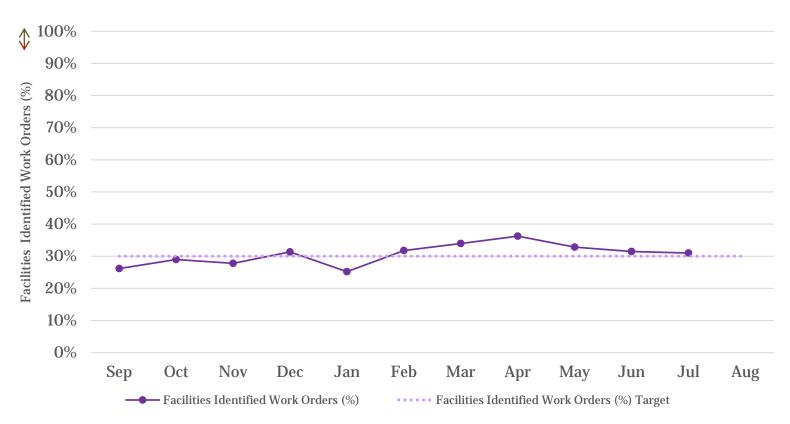
3

SD2. Preventative Maintenance Closure



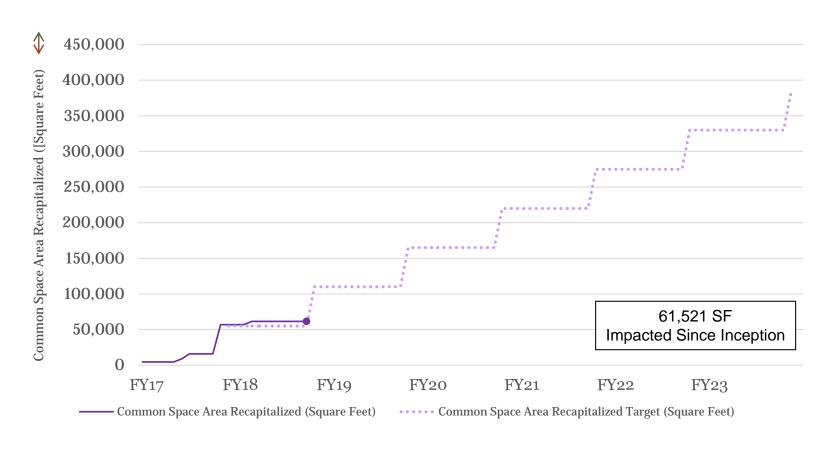
- KPI goal is to have yearly average of 75% of preventative maintenance tickets closed within 30 days
- f(staffing, service provider productivity, planning and scheduling of work, accessibility of work areas/equipment, emergency work, project and special event support)
- Initiatives: plan and schedule preventative maintenance work assignments; revise task instructions; optimize recurring task frequencies; adjust staffing levels to reflect workload
- Facilities Leader: James McKinney and Nadia Jackson

SD3. Proactivity: Facilities Identified Work Orders



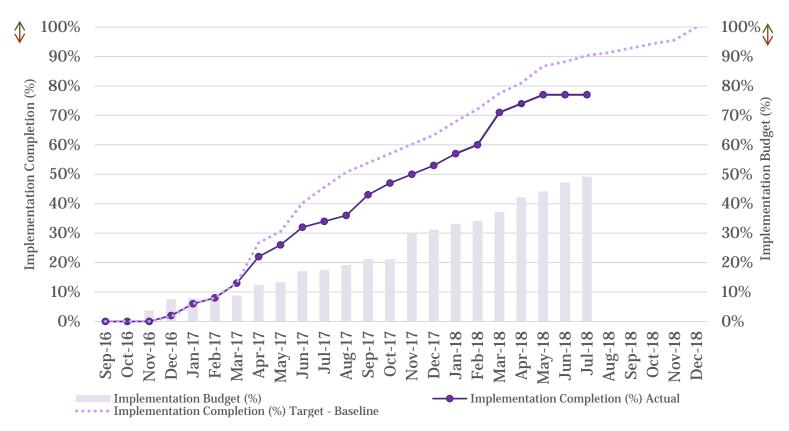
- KPI goal is that at least 30% of corrective work orders are identified by Facilities Staff, as a measure of proactivity
- f(staffing, functionality of mobile technology, training)
- Initiatives: expand commissioning and preventative maintenance programs; institute quality assurance and quality control programs; increase functionality of mobile technology; implement a zone service model
- Facilities Leader: James McKinney and Nadia Jackson

LO1. Common Space Program



- KPI goal is to recapitalize 55,000 square feet of common spaces per year.
- f(funding availability, project staffing, efficient decision making, accessibility to work areas)
- Initiatives: recapitalization of campus spaces
- Facilities Leader: Carrie West

LO2. Facilities Connect Implementation



- KPI goal is to complete 90% of project milestones by fiscal year 2018
- f(stakeholder engagement, staffing, business process, IT capabilities, communication, effective decision making)
- Initiatives: implement new integrated workplace management software; develop and implement process improvement; utilize effective project management methodology

Facilities Leader: Liz Schaps

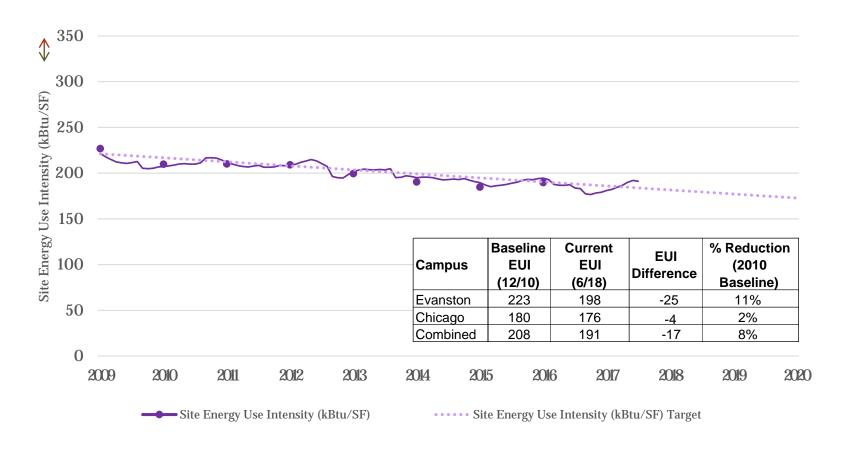
LO3. Engagement: Sustainability Outreach



- KPI goal is to increase newsletter subscription by 15% annually (1.25% per month); maintain open rate 10% above industry average
- Initiatives: actively promote newsletter across University communication;
- FM Leader: Kathia Benitez

8

CE1. Energy Use Intensity



- KPI goal is to reduce the energy use intensity (EUI) by 20% by 2020
- f(occupant behavior, design, construction, technology, operations, weather)
- Initiatives: engage occupants; formalize design specifications; perform retro-commissioning; physically audit space for improvement
- FM Leader: Kathia Benitez

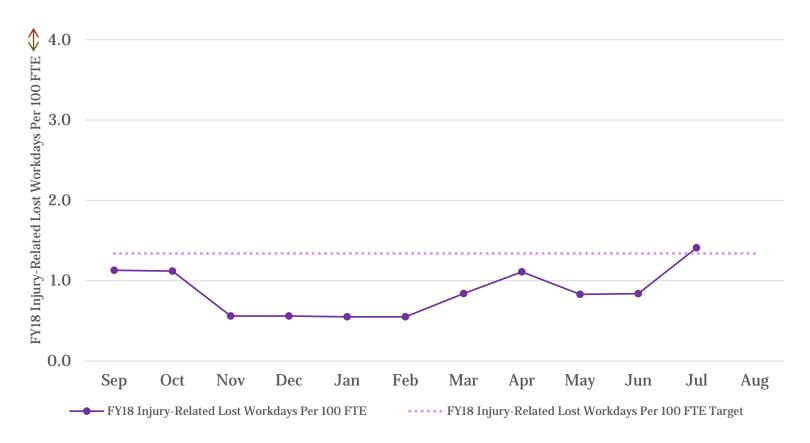
CE2. Recordable Injury Incident Rate



- KPI goal is to reduce OSHA Recordable Injury Incident Rate by 20% from prior year rate of 3.65 to 2.90
- f(equipment, training, behavior, personal protective equipment use)
- Initiatives: inspect equipment and environment; manage personal protective equipment inventory; track personal protective equipment use; train staff; enact monthly safety talks, near miss incident program, hearing conservation program

Facilities Leader: Rachel Gunn

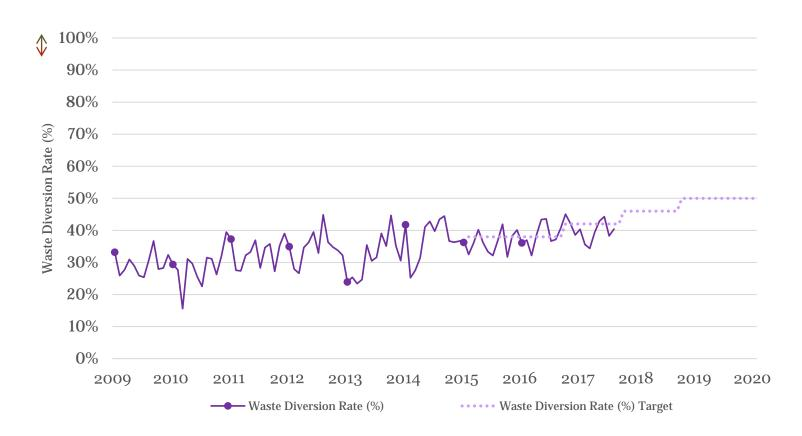
CE3. Injury-Related Lost Workday Rate



- KPI goal is to achieve an injury-related lost workday rate of less than 1.34 lost workdays (days away, restricted, or transferred) per 100 full time employees
- f(equipment, training, behavior, personal protective equipment use)
- Initiatives: inspect equipment and environment; manage personal protective equipment inventory; track personal protective equipment use; train staff; enact monthly safety talks

Facilities Leader: Rachel Gunn

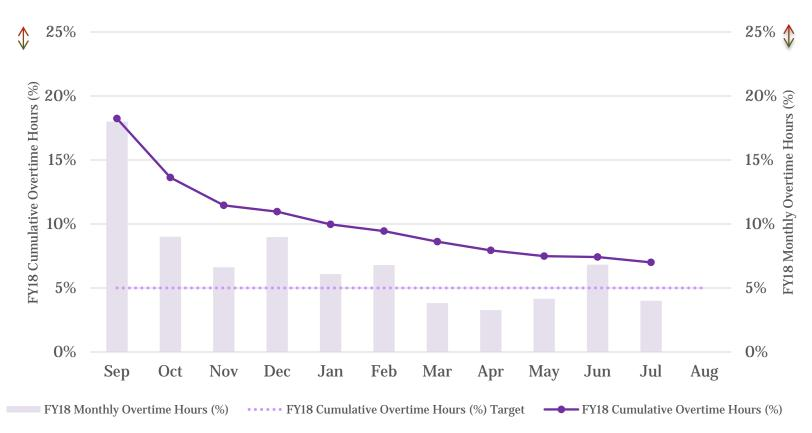
CE4. Waste Diversion Rate



- KPI goal is a 50% diversion rate by 2020 over 2009 baseline (4% increase in FY 2018 over FY 2017)
- f(occupant behavior purchasing, reuse, recycling, diversion, market availability of diversion services)
- Initiatives: audit waste; promote landfill diversion via new resource conversation working group, identify new landfill diversion opportunities; train occupants on recycling

Facilities Leader: Kathia Benitez

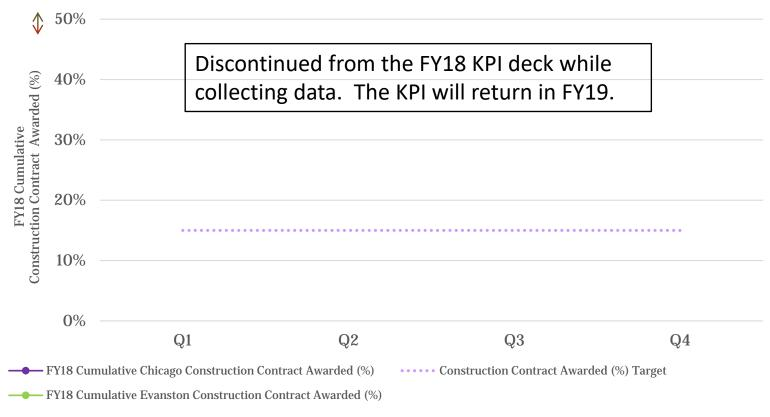
CE5. Overtime



- KPI goal is to decrease overtime from 15% of total labor hours in FY17 to 5% of total hours.
- f(staffing, contracted services, service provider productivity, planning and scheduling of work, accessibility of work areas/equipment, emergency work, off hours project and special event support)
- Initiatives: adjust staffing levels to reflect workload levels; supplement staff levels through temporary staff hires and contracted services; increase service provider productivity; plan and schedule work order assignments; adjust shift schedules to improve campus coverage

Facilities Leader: Rachel Gunn

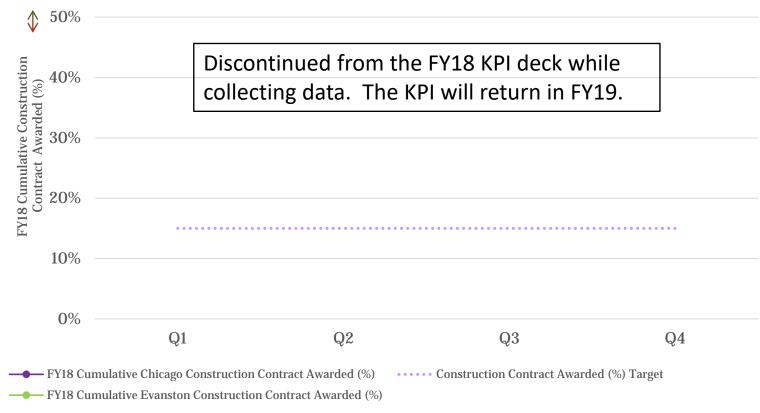
CE6. Minority and Female Enterprise Use



- KPI goal is to increase Minority and Female Enterprise work on campus to 15% of contracts awarded on projects over \$25,000
- f(contract, bid, qualifying vendor availability in marketplace)
- Initiatives: implement new software system; train and educate Project Managers & Contractors; collaborate with Director of Diversity; explore marketplace for new vendors to engage

Facilities Leader: Liz Schaps

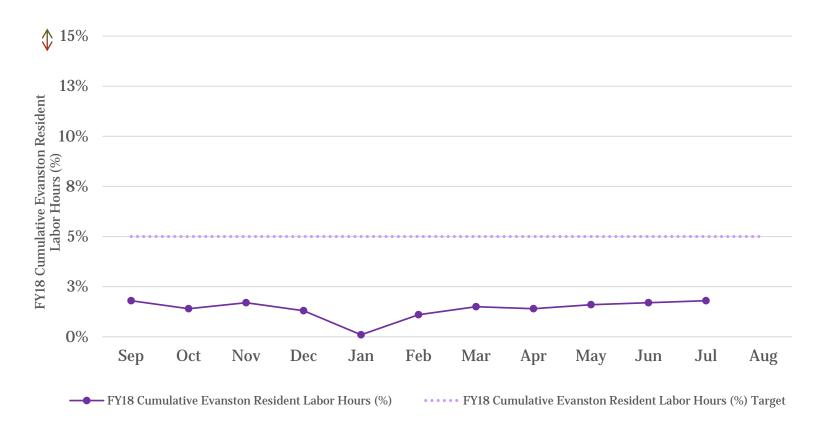
CE7. Local Business Enterprise Use



- KPI goal is to increase Local Business Enterprise work on campus to 15% of contracts awarded on projects over \$25,000
- f(contract, bid, qualifying vendor availability in marketplace)
- Initiatives: implement new software system; train and educate Project Managers & Contractors; collaborate with Director of Diversity; explore marketplace for new vendors to engage

Facilities Leader: Liz Schaps

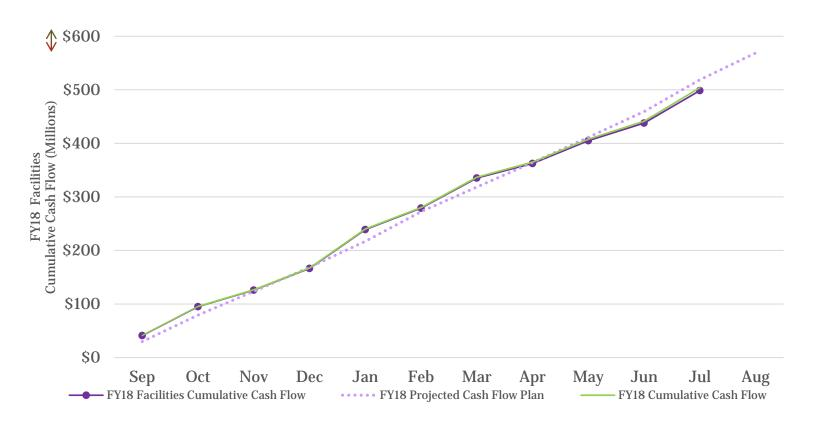
CE8. Evanston Resident Employment



- KPI goal is 5% of total construction labor hours on qualifying campus projects greater than \$1,000,000
- f(project qualification, labor market, demand for labor hours, City of Evanston partnership, qualifying Contractor participation)
- Initiatives: implement new software system; train and educate Project Managers & Contractors; collaborate with Director of Diversity

Facilities Leader: Liz Schaps

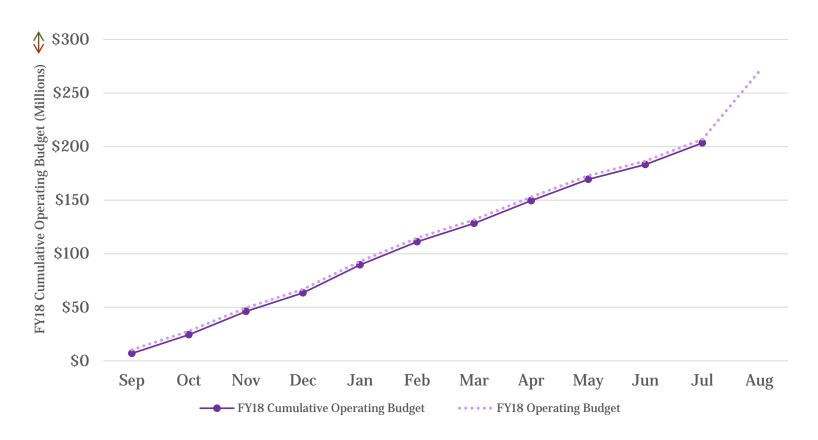
F1. Capital Project Cash Flow Execution



- KPI goal is to spend capital at a rate of +/-2% of committed capital cash flow plan
- f(timely contractor invoicing, unforeseen project conditions, accurate budgeting, scope changes, weather, institutional prioritization, accessibility to work areas/equipment)
- Initiatives: develop and implement process improvement; improve accuracy of cash flow plan; drive timely contractor invoicing; improve reporting; establish and execute project manager cash flow plan

Facilities Leader: Liz Schaps

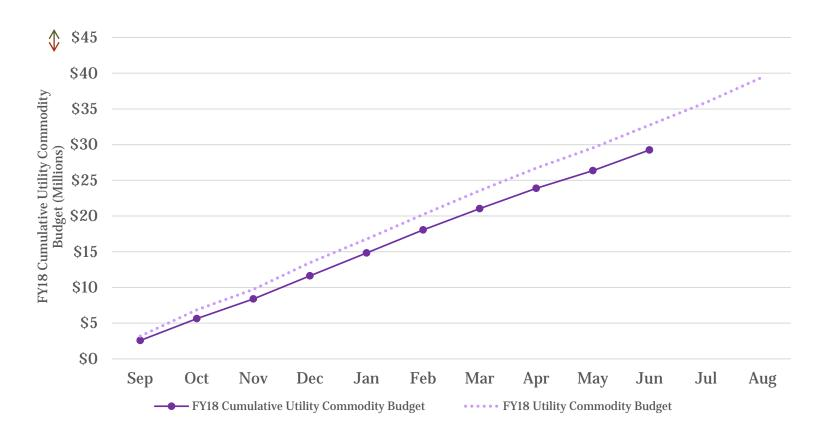
F2. Facilities Operating Budget Execution



- KPI goal is to spend Facilities division operating expenses at a rate of +/- 1% of budget
- f(accurate budgeting of Operations and Maintenance, Administration, Planning, Design and Construction, Sustainability, HR, campus growth, unanticipated factors)
- Initiatives: develop and implement process improvement; improve reporting; adhere to preventative maintenance plan; manage overtime expenses

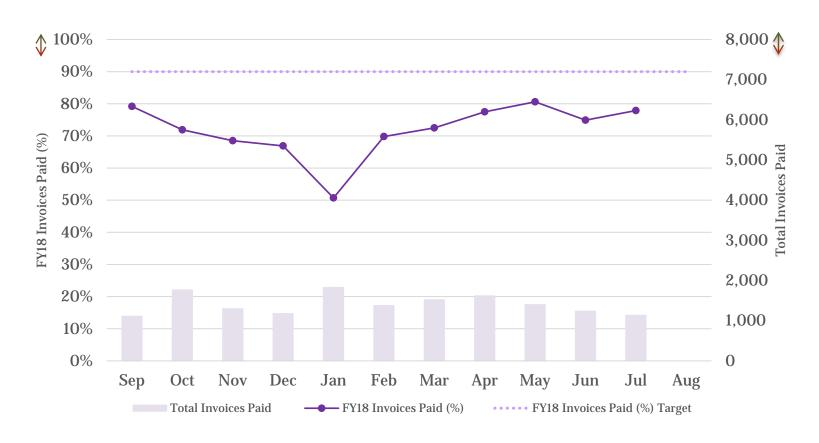
Facilities Leader: Liz Schaps

F3. Utility Commodity Budget Execution



- KPI goal is to manage utility commodity expenses at a rate of +/- 5% of budget
- f(accurate budgeting, utility commodity costs, campus growth, usage)
- Initiatives: adhere to sourcing strategy; improve reporting
- Facilities Leader: Liz Schaps

F4. Invoices: Number of Days to Pay



- KPI goal is to process 90% of invoices from receipt to voucher/ACH within 30 days
- f(accurate invoicing, Facilities timely invoice processing, accounts payable, staffing)
- Initiatives: develop and implement process improvement; improve reporting
- Facilities Leader: Liz Schaps