Risk Management Services

3.5

3

2.5

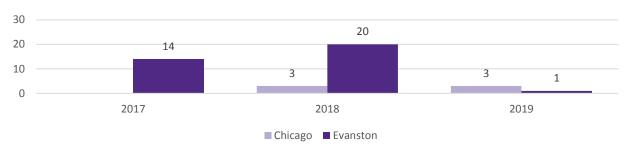
2

FY2019 Facilities Management Incident Summary - October

FY19 Summary Data												
								Total				
			First Aid	Medical	Lost Days	Total Lost	Restricted Days	Restricted				
Total Injuries	OSHA Recordable?		Only Cases	Only Cases	Cases	Days	Cases	Days				
4	Yes	4		1	3	50	1	61				
4	No	0										

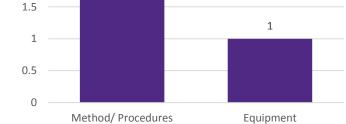
October 2018 Data												
								Total				
			First Aid	Medical	Lost Days	Total Lost	Restricted Days	Restricted				
Total Injuries	OSHA Recordable?		Only Cases	Only Cases	Cases	Days	Cases	Days				
0	Yes	0										
	No	0										

Incidents by Campus

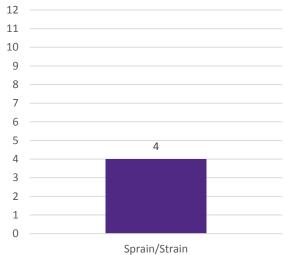


Incidents by Cause





Incidents by Type



Incidents by Shop

