

PART REORDER REPORT

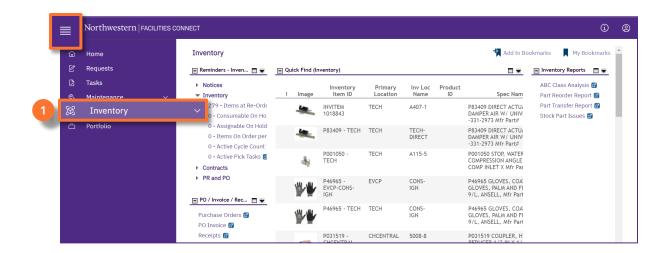
Provides guidance for how to view the Part Reorder Report

DIRECTIONS:



From the Facilities Connect Home Screen, navigate to the hamburger menu:

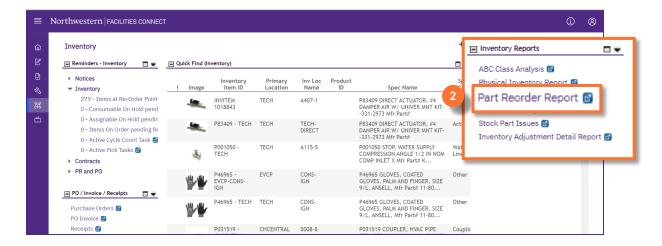
Click on the Inventory section.



2

From the Inventory screen, locate the Inventory reports section:

² Click on Part Reorder report.





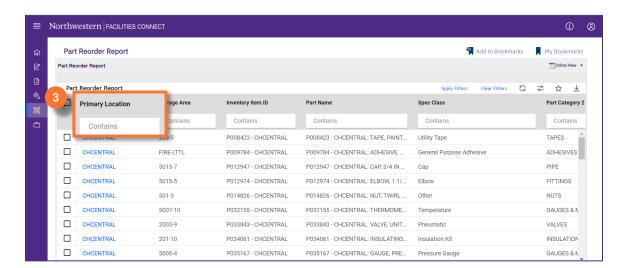
PART REORDER REPORT

DIRECTIONS:

3

Upon clicking, the Part Reorder Report will open. To filter the report by your location:

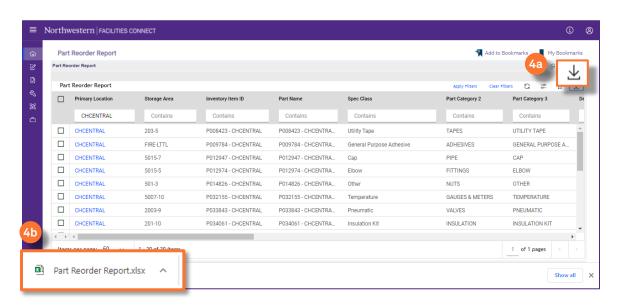
Click in Primary Location Contains text box, type a location, and press Enter.



4

From the Part Reorder Report screen:

- 4a Click the Export icon.
- 4b Click on the report download at the bottom of your screen.





PART REORDER REPORT

DIRECTIONS:

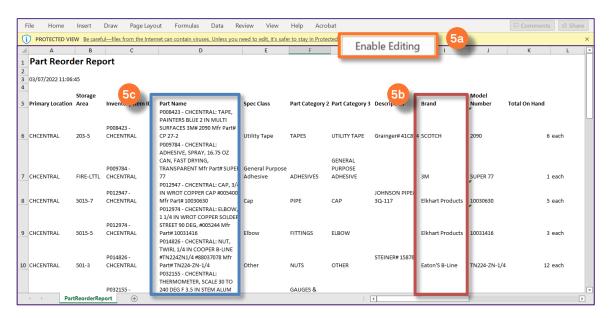
5

Upon clicking the Excel document will open:

5a Click on Enable Editing.

Suggested actions:

- 5b Sort by the report Brand
- 5c Use the information in the Part Name (Mfr Part#) and Description
- 5d Look up and add the Vendor if necessary



6

Calculate "Suggested Order":

- 6a Insert a column after column S
- 6b Use formula =ROP + EOQ TOH

J	Total On	L	M Quantity	N Purchasing	0	P Economic Order Quantity	Q	R Reorder Logic -		UV
Model Number	Hand		On Order	Reorder Point		(EOQ)	Re	eorder Point (V-U)	Suggested Order	nit Price
05002		0 each	()	0 each		0 each	0	each	\$0.00 US Dollars
4044		0 each	()	0 each		0 each	0 (each	\$0.00 US Dollars
80-305		-2 each	()	0 each		0 each	-2	each	\$0.00 US Dollars
00000		0 each	()	0 each		0 each	0	each	\$0.00 US Dollars
10382		0 each	()	0 each		0 each	0	each	\$0.00 US Dollars
		0 each	()	0 each		0 each	0	each	\$0.00 US Dollars
		0 each	()	0 each		0 each	0	each	\$0.00 US Dollars
1010		0 each	()	25 each		0 each	-25	each	\$0.00 US Dollars
82924		0 box	()	5 box		0 box	-5	box	\$0.00 US Dollars
98890		0 box	()	5 box		0 box	-5	box	\$0.00 US Dollars

6a



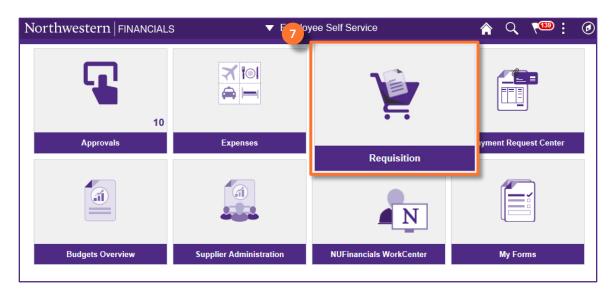
PART REORDER REPORT

DIRECTIONS:



Go to NUFinancials to place a requisition using the information from Part Reorder Report spreadsheet.

7 Click on Requisition.



▼ IMPORTANT

For information on placing a requisition see the "Requester Basics Topics" curriculum in myHR Learn.

v1.1 (Updated 03.04.22)