Course 1 **Project Management and Planning in Facilities Connect**



In today's course, we will explore the following:

- Facilities Connect Overview
- Project Management / Planning Process
- Training Look Ahead

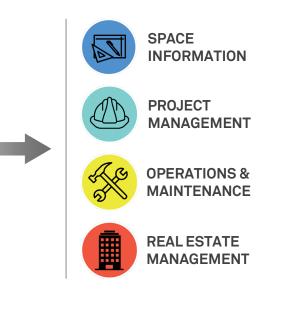




I've heard that NU Facilities is implementing Facilities Connect, but what is it exactly?

In the marketplace, **Facilities Connect** is a type of enterprise system known as an **Integrated Workplace Management System (IWMS)**

- Industry leading building and facilities management tool designed and developed by IBM (incl. 33 higher education organizations)
- Cloud-based, software-as-a-service (SaaS)
- Comprised of several modules governing separate and interrelated business processes
- Able to utilize emerging Internet of Things (IoT) technologies to gather data from connected assets
- Configurable, role-based system delivering user group specific workspaces and experiences

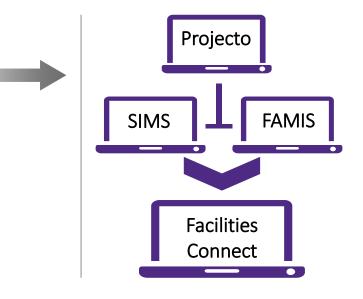




Why has NU Facilities chosen Facilities Connect? Why now?

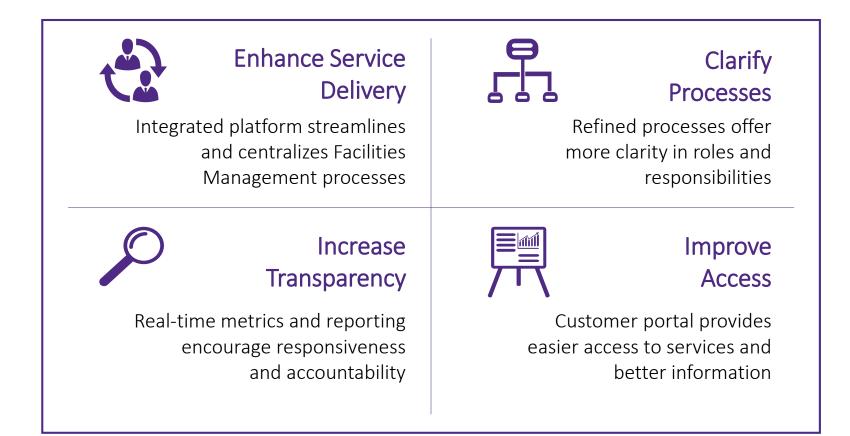
In short, for a variety of reasons...

- 1. Replace three legacy tools with one platform, seamlessly integrated with other University enterprise systems for real-time information sharing
- Legacy tools are reaching end of life; do not support new, mainstream features; and cannot be integrated with one another
- 3. Provides alignment and support for NU Facilities strategic objective of Operational Excellence
- 4. Large-scale, enterprise system implementations require considerable lead time to accomplish the planning, design, development, testing, and training necessary to launch a new system





What are the immediate benefits that Facilities Connect will provide for NU Facilities?





What will Facilities Connect provide for Capital Programs?

OVERALL

- Improved Transparency and Collaboration
- > Project Visibility and Reporting (organization-wide)
- Process Standardization and Data Consistency
- > Integrated, real-time facilities data
- Cumulative facility histories including space, project, and maintenance data

PROJECT INFORMATION

- Structured Project Scope creation leveraging embedded Space Information data
- > Assignable internal / external project contacts
- > Access and reporting across NU Facilities portfolio of projects
- > Organized data repository for key project documents such as RFIs, Permits, Potential Change Orders, etc.

WORKFLOW

- > Consistent project phases and phase task organization
- > Pre-configured, editable project schedule templates
- > Ability to create, attach, and store weekly project reports meeting minutes, and correspondence within each project

FINANCIAL MANAGEMENT

- Integrated Budgets, Purchase Orders, and Invoices (NU Financials) for capitalized projects
- Straightforward, centralized original budget creation and management for non-capitalized projects

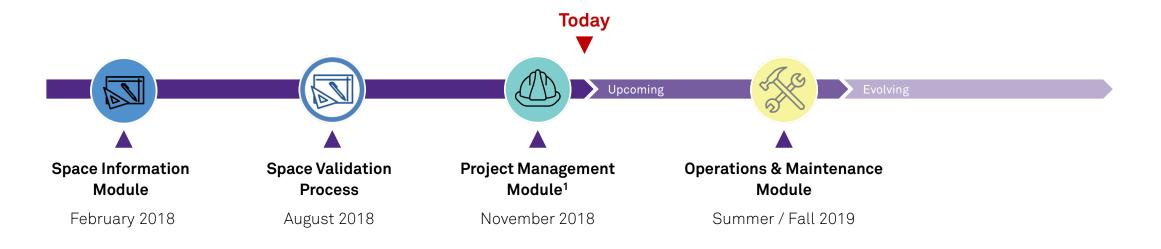
HISTORICAL PROJECT DATA / METRICS

- > Calculated metrics (e.g. cost/sq. ft.)
- > Vendors used and associated services, products, and materials
- > Building history visibility of historic and concurrent projects



Today, we kickoff training for the Facilities Connect Project Management module

Where are we on the Facilities Connect journey?



Notes: ¹PM customer access to rollout with Operations & Maintenance (Summer / Fall 2019)



Project Management and Planning Process

Lifecycle

| FACILITIES CONNE | CT PROJECT LIFEC | CYCLE | | |
|------------------|------------------|---------|--------|----------|
| Initiate | Setup | Execute | Manage | Closeout |



Project Management and Planning Process

Lifecycle





Project Management and Planning Process

Major Process Steps

| | Initiate | Setup | | Execute | \geq | Manage | \geq | Closeout |
|---|---------------------------------------------|-------|-------------------|------------|--------|--------|--------|----------|
| | ▼ Step | | ▼ Where | ▼ Requirer | nent | | | |
| | Request Capital Chartstring (If applicable) | | CURRENT | When appli | cable | | | |
| _ | Create Project | | FACILITIES CONNER | CT Always | | | | |
| | Add NU Facilities Project Contacts | | FACILITIES CONNEC | CT Always | | | | |
| • | Apply Large / Small Project Template NEW | | FACILITIES CONNEC | CT Always | | | | |
| — | Create Draft / Save Project NEW | | FACILITIES CONNEC | CT Always | | | | |

2



Project Management and Planning Process

Major Process Steps

| Initiate Setup | Exec | ute Ma | nage Closeout | |
|--------------------------------------|--------------------|-----------------|---------------------------------------------|--|
| ▼ Step | ▼ Where | ▼ Requirement | ▼ Frequency | |
| Add Primary Customer Contact | FACILITIES CONNECT | When applicable | Project Initiation | |
| Add Supplemental Project Information | FACILITIES CONNECT | Always | Project Initiation (update as necessary) | |
| Add Project Scope | FACILITIES CONNECT | Always | Project Initiation (update as necessary) | |
| Create Project Schedule | FACILITIES CONNECT | Always | Project Initiation | |
| Establish Project Budget | FACILITIES CONNECT | Always | Project Initiation | |

3



Project Management and Planning Process

Major Process Steps

| | Initiate | | Setup | | Execute | æ | Manage | | Closeout |
|---|----------------------------------|------------|-------|-------------------|----------|-------|--------------|---|----------|
| | ▼ Step | | | ▼ Where | ▼ Requir | ement | ▼ Frequency | 1 | |
| 3 | Apply and Complete Project Phase | Checklists | NEW | FACILITIES CONNEC | T Always | | As Necessary | У | |



Project Management and Planning Process

Major Process Steps

| Initiate Setup | Execute | 2 Manage | Closeout |
|--------------------------------------------------------------------------------------------------------------------------------------------------------------------------------------------------------------------|-----------------------------------------------|-----------------|--------------|
| ▼ Step | ▼ Where | ▼ Requirement | ▼ Frequency |
| Update Internal / External Project Contacts NEW | FACILITIES CONNECT | When applicable | As Necessary |
| Create Project Reports | FACILITIES CONNECT | Always | Weekly NEW |
| Add Permit Record(s) | FACILITIES CONNECT | When applicable | As Necessary |
| Maintain Project Schedule | FACILITIES CONNECT | Always | As Necessary |
| Manage Project Budget | FACILITIES CONNECT | Always | As Necessary |
| Update and Load Supporting Project Documentation Request for Information (RFI) Punch List(s) Issue Item(s) Risk Item(s) Potential Change Order(s) | CURRENT FACILITIES CONNECT CREATED RESIDES | Optional | As Necessary |



Project Management and Planning Process

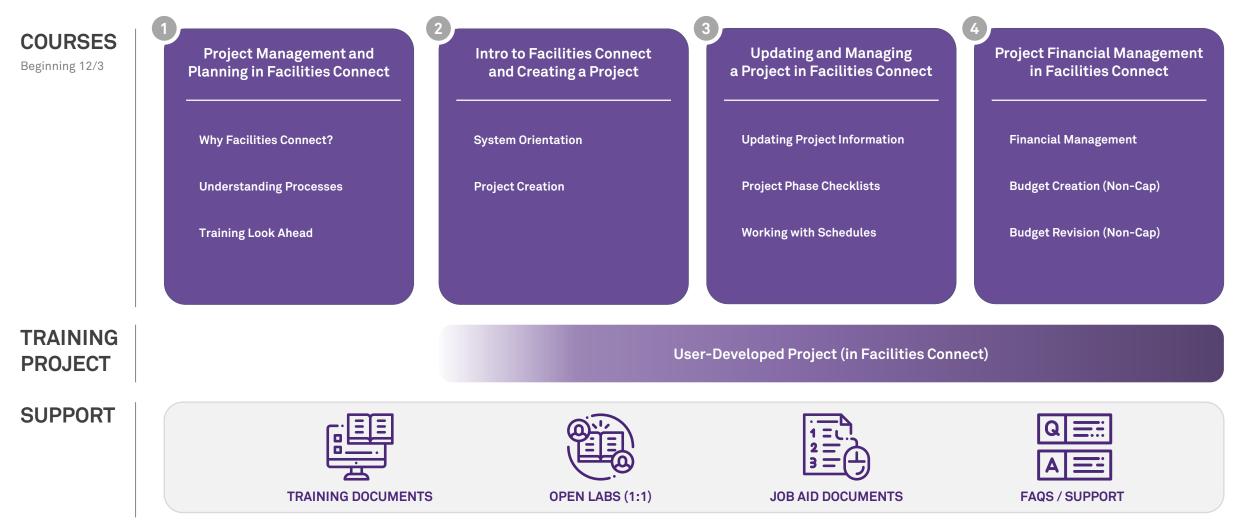
Major Process Steps

| Initiate Setup | Execute | Manage | Closeout |
|--------------------------------------|--------------------|---------------|----------------|
| ▼ Step | ▼ Where | ▼ Requirement | ▼ Frequency |
| Closeout Project Phase Checklist NEW | FACILITIES CONNECT | Always | At Project End |
| Transition Project Ownership | FACILITIES CONNECT | Always | At Project End |



Facilities Connect Project Management Training

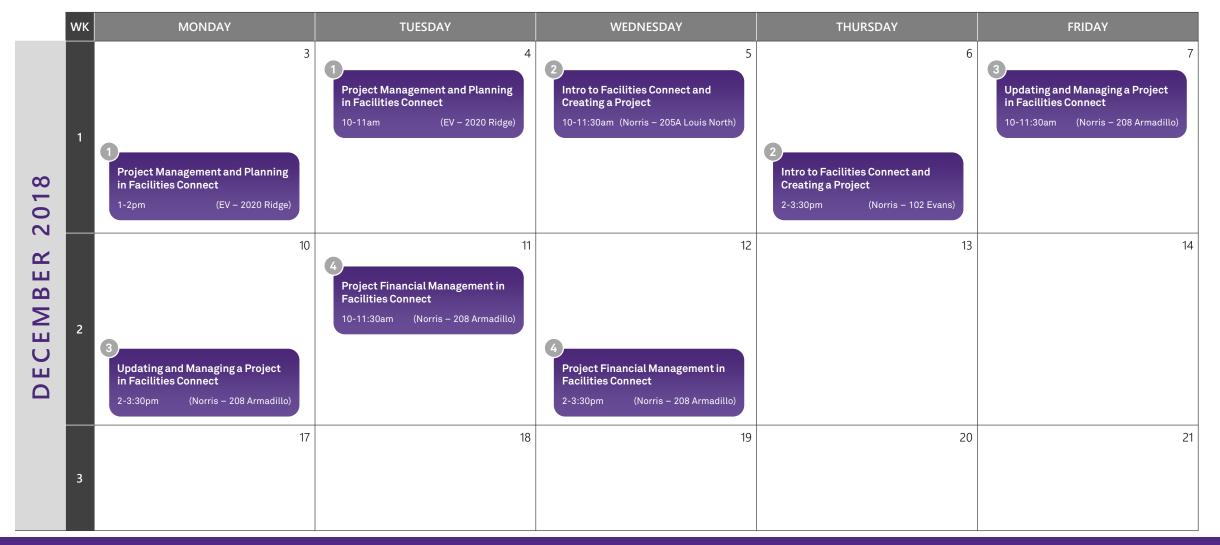
What to expect



© 2018 Northwestern University

Facilities Connect Project Management Training

Course Calendar



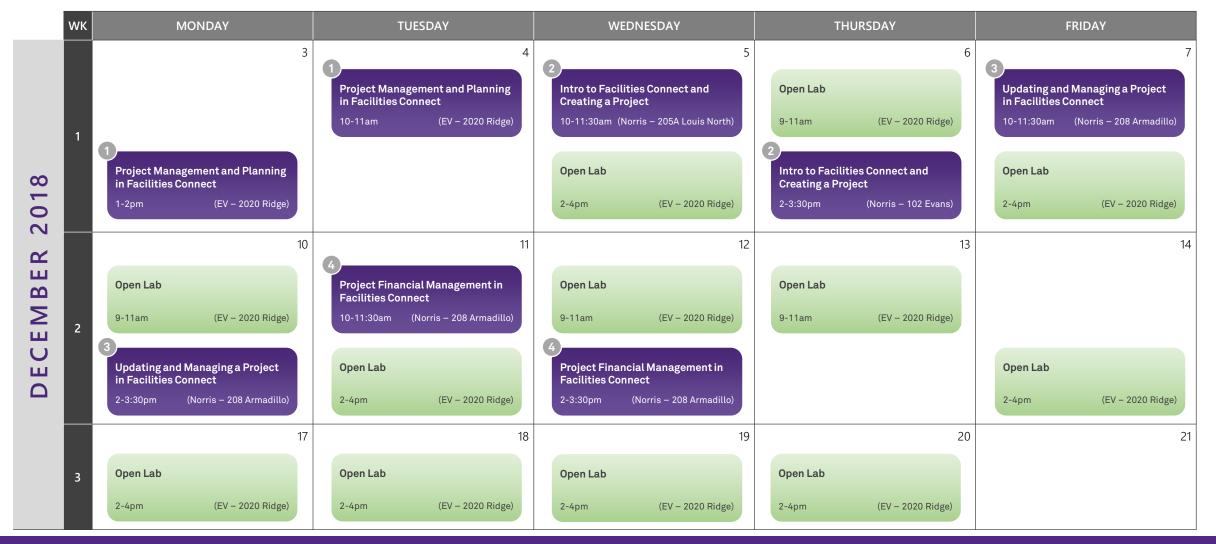
Facilities Connect Project Management Training

Support Calendar



Facilities Connect Project Management Training

Courses + Support Calendar





Conclusion

Wrap Up

A few important reminders...

- 1. Courses #2-4 <u>require your laptop;</u> if you need a loaner, and have not already made arrangements, please email Scott Reiter (<u>scott.reiter@northwestern.edu</u>)
- 2. Test your Wi-Fi connectivity. If you encounter any issues, please stop by FMIT for assistance.
- 3. Test your internet browser (Chrome and Firefox are preferred). Make sure you are able to access the Facilities Connect training page (link below) and login with your NetID.
 <u>https://northwestern-qa.tririga.com</u>

Please see FMIT if you have any access / login issues.

4. Be sure your laptop is fully charged prior to arrival for courses #2-4!



Conclusion

Feedback and Questions

| | We would like to hear your feedback on today's course and your questions regarding Facilities Connect |
|------------|-------------------------------------------------------------------------------------------------------|
| FEEDBACK / | Your input will help guide our ongoing Facilities Connect training and support efforts |
| Q&A | Please send your feedback and questions to FPMFeedback@northwestern.edu |
| | |