PROJECT MANAGEMENT



Complete a New Project Record

VERSION 1.2 UPDATED 07/15/2022



DOCUMENT SUMMARY

This job guide provides step-by-step instruction for completing a new project record in Facilities Connect. The Project Manger will take over this process from the Financial administrator who creates the new project record.

The purpose of this document is to serve as guided reference and/or new hire training on creating a new project, available to all applicable users in Facilities Connect.

VERSION INFORMATION (THIS DOCUMENT)

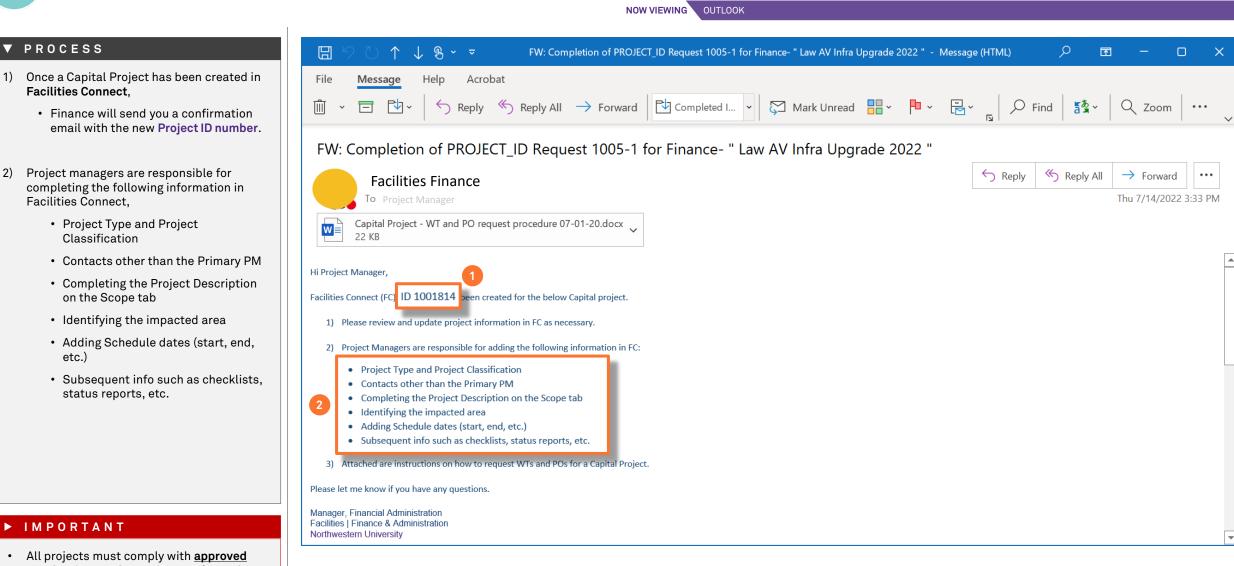
Version	1.2	Release Date	07/15/2022
Owner	NU Facilities		
Version Notes	The updated version of the document reflects Project Creation process in conjunction with (departments.	0	

REVISION HISTORY

	Version	Release Date	Action	Owner
Most Recent $ ightarrow$	1.2	0715/2022	Updated	NU Facilities
	1.1	03/04/2022	Updated	NU Facilities
	1.0	02/13/2019	Created	NU Facilities

	NOW VIEWING OUTLOOK
▼ GETTING STARTED	🖫 🖓 🔿 ↑ 🗸 🖲 🗸 🗢 Completion of PROJECT_ID Request 1005-1 for Finance- " Law AV Infra Upgrade 2022 " - Message (HTML) 🔎 🖻 - 🗆 🗙
 Creating a new Capital Project is a joint effort with the Facilities Finance group. 	File Message Help Acrobat $\widehat{\square}$ ~
 The process starts once you receive an email confirmation from NUFinancials that the project has been created with a Chartstring. 	Completion of PROJECT_ID Request 1005-1 for Finance- " Law AV Infra Upgrade 2022 " NUFinancials To Project Manager → Forward → Forward → Thu 7/14/2022 2:59 PM
 This will trigger Facilities Finance to create the project and apply the necessary Template. 	Dear Colleague, The PROJECT_ID value 80062260 has been assigned by NUFinancials for Law AV Infra Upgrade 2022. Please visit NUFinancials to view this Chartfield Request Based upon information provided for PROJECT_ID Request 1005 for 80062260 Fund associated with this Project is 812 (Unrest Plant Const - Capital) Opti Dasociated with this Project is 812 (Unrest Plant Const - Capital) Opti Dasociated with this Project is 812 (Unrest Plant Const - Capital) Opti Dasociated with this Project is 812 (Unrest Plant Const - Capital) Opti Dasociated with this Project is 812 (Unrest Plant Const - Capital) Opti Dasociated with this Project is 812 (Unrest Plant Const - Capital) Opti Dasociated with this Project is 812 (Unrest Plant Const - Capital) Opti Dasociated with this Project is 812 (Unrest Plant Const - Capital) Opti Dasociated with this Project is 813 (Unrest Plant Const - Capital) Opti Dasociated with this Project is 813 (Durest Plant Const - Capital) Opti Dasociated with this Project is 813 (Durest Plant Plant Tister B12-550000-80062260 A revenue budget totaling 4400,000 has been established against Requested Account 8505 for chart string 812-550000-80062260 A revenue budget totaling 4400,000 has been established against Requested Account 8505 for chart string 812-550000-80062260 Opti Dasociated with this Project Is 01treg the Plant TristerUse attribute associated with this Project Is 01treg the Plant TristerUse attribute associated with this Project Is 01treg the Plant TristerUse attribute associated with this Project IS 01treg the Location Code associated with the Activity 01 is 816 the Option and other attributes Infrastructure Ungrades to accommodate updates classrooms technology in 8 classrooms-new cabing infrastructure (Ingh and low voltage) for hearing assist, microphone arrays, projections systems, and AV control. Teaching wall modifications including passive ventilation for displays. Classrooms are located in
▶ PROCESS	Manager, Accounting Services Financial Operations Northwestern University
▶ IMPORTANT	

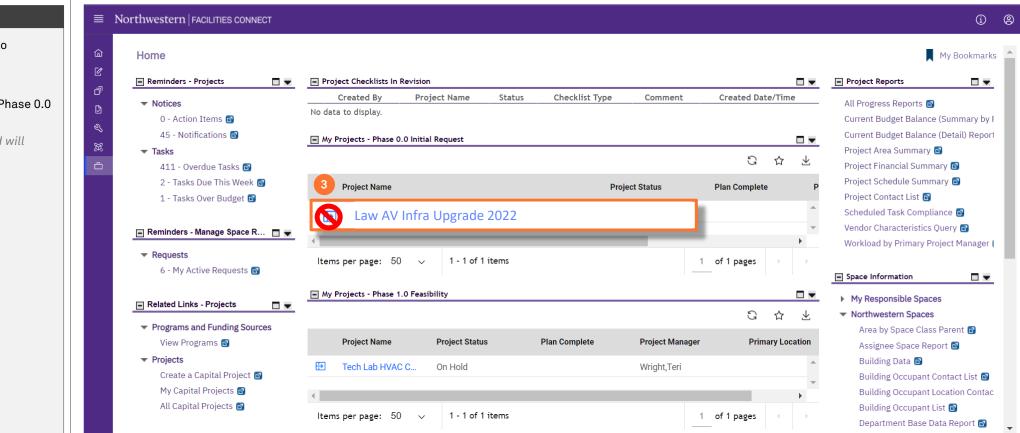
 Δ



2)

Version 1.2

NOW VIEWING HOME SCREEN (COMPANY FOCUS)



▼ PROCESS

To complete the Project Record, log into **Facilities Connect**,

3) Click the **Project Name** link in the Phase 0.0 section

<<Upon clicking, the Project Record will open in a new window>>

IMPORTANT

Do not click the Project View option, as you need to make edits to the Project Record.

\$.00 US Dollars

Activate Calculate Save Save & Close More x

뒦 Add To Bookmarks 🔒 Print 🕜 Help

V

-

 ρ

NOW VIEWING	PROJECT RECORD > GENERAL
	FRUJECI RECORD / GENERAL

From the Project Record screen, (Required): Create a Project to yentering general information about the project. (Required): Create a Project to yentering general information about the project. (Required): Create a Project to yentering general information about the project. (Required): Create a Project to yentering general information about the project. (Required): Create a Project to yentering general information about the project. (Required): Create a Project to yentering general information about the project. (Required): Create a Project to yentering general information about the project. (Required): Create a Project to yentering general information about the project. (Required): Create a Project to yentering general information about the project. (Required): Create a Project to yentering general information about the project. (Required): Create a Project to yentering general information about the project. (Required): Create a Project to yentering general information about the project. (Required): Create a Project To yenter. (Req	V PROCESS	Capital Project: 1001814-Law AV Infra Upgrade 2022	
Click the Project Type drop down arrow Select the Type D tol1814 D team I D team I D tol1814 D team I	From the Project Record screen,		curity Notifications Notes & Documents Calendar Details Cale
5) Select the Type 5) Select the Type 6) Project Reporting Name Law AV Infra Upgrade 2022 7) Project Reporting Name Law AV Infra Upgrade 2022 7) Project Reporting Name Law AV Infra Upgrade 2022 7) Project Type 7) Project Classification 7) Project Class	4) Click the Project Type drop down arrow		
5) Select the Type * Name Law AV Infra Upgrade 2022 * Project Type * Pr	,,		
Image: State/Project Type Project Classification Project Type Project Classification Project Vie Academic Accounting 5 Administrative Administrative Athletics/Recreation Hoursind Country USA Image: State/Province IL Client Lookup Country USA Image: State/Province IL Country Customer Contact Country USA Image: State/Province IL Client Lookup Country USA	5) Select the Type	* Name Law AV Infra Upgrade 2022	
Project View Project View Project View Project View Project View Accounting 812-5500000-80062260 Administrative Administrative Athletics/Recreation Housind Country USA Country USA Primary Customer Contact Client Lookup Address Zip/Postal Code		- Details	
Project Cat Academic Administrative Athletics/Recreation Hoursind City Chicago State/Province IL Country USA Country USA Client Lookup Address Zip/Postal Code Client Lookup Address Zip/Postal Code		Project Si and a second	Project Phase 0.0 Initial Request
Athletics/Recreation Hoursind City Chicago State/Province IL Primary Customer Contact Client Lookup Address Zjp/Postal Code		Project Cate Academic Accounting C C Administrative	* <u>Chartstring</u> 812-5500000-80062260-01 qFt (Budget Current / Project Gross Construction Area) \$.00
State/Province IL Country USA Primary Customer Contact Client Lookup Address Zip/Postal Code		Athletics/Recreation	•
Client Lookup Address Zip/Postal Code			Country USA
Address Zip/Postal Code		 Primary Customer Contact 	
Zip/Postal Code		Client Lookup	
		Address	
City		Zip/Postal Code	
		City	

🕂 Add To Bookmarks 🔚 Print 🕐 Help

NOW VIEWING	PROJECT RECORD > GENERAL TAI
-------------	------------------------------

▼ PROCESS

6) Click the **Project Classification** drop down arrow

Capital Project: 1001814-Law AV Infra Upgrade 2022

7) Select the Classification

General Scope	Schedule Budget	Procurement	Cash Flow	Contacts Closed	out Security	Notifications	Notes & Documents	Calendar Details	Cale 🕨 🕇	Activate	Calculate	Save	Save & Close	More	x
(Required): Create a Pro	oject by entering gene	eral information	about the pro	ject.											
- General															
	1001814						Status Draf	't							- 1
	07/08/2022						25 🖸	-							
* Name	Law AV Infra Upgrad	e 2022													
\star Project Reporting Name	Law AV Infra Upgrad	e 2022													
- Details															
Project Type	Academic				V		6	Project Classifica	tion						Y
Project Status 🖌	Active				0		1		<u></u>		_				
Project Website	Abbott Hall Seco	nd Floor MFA Tea	ching Studio B	uildout 2018				U							
* Project Category (0.04						New Construct	tion						
Accounting Cost Center 8	\$12-5500000-8006226	0-01			Projec	t Cost/SqFt (Budge	et Current / Pr 7 Gross	Major Renovat	ion						
 Units 								Minor Renovat	ion						
 Environmental 	ι							Systems Renla	cement						•
City Chicago)							_							
State/Province IL							Country USA								
 Primary Custo 	mer Contact														
Client Lookup														P 6	Э
Address															
Zip/Postal Code															
City															•

+ Add To Bookmarks 🚽 Print 🥥 Help

	\mathcal{V}
- 7 9	11
(L	ת
\sim	

NOW VIEWING PROJECT RECORD > GENERAL TAB

▼ PROCESS

8) Once the Type and Classification have been entered, add any additional **Contacts**.

Capital Project: 1001814-Law AV Infra Lingrade 2022

• Click the Contact tab

<<Upon clicking, the Contacts tab will open in the same screen>>

General Scope Schedule Budget Procurement Scope Contacts out Security Notifications Notes & Documents Calendar Details Cale Cale Save & Close More (Required): Create a Project by entering general information about the project. ID 1001814 Status Draft * Date 07/08/2022 Image: Contact C	×
General ID 1001814 Status Draft Date 07/08/2022 Name Law AV Infra Upgrade 2022 Project Reporting Name Law AV Infra Upgrade 2022	
ID 1001814 Status Draft * Date 07/08/2022 * Name Law AV Infra Upgrade 2022 * Project Reporting Name Law AV Infra Upgrade 2022	
 Date 07/08/2022 Name Law AV Infra Upgrade 2022 Project Reporting Name Law AV Infra Upgrade 2022 	
Name Law AV Infra Upgrade 2022 Project Reporting Name Law AV Infra Upgrade 2022	
* Project Reporting Name Law AV Infra Upgrade 2022	
E Detaile	
- Details	
Project Type Academic Project Classification Systems Replacement	•
Project Status Active Project Phase 0.0 Initial Request	
Project Website	1
★ Project Category Capitalized	
Accounting Cost Center 812-5500000-80062260-01 Project Cost/SqFt (Budget Current / Project Gross Construction Area) \$.00 US Dollars	
Units	
Environmental	
city Chicago	5
State/Province IL Country USA	ī.
 Primary Customer Contact 	
Finiary customer contact	
	-
	1
Client Lookup	
Client Lookup Address	
Client Lookup	

IMPORTANT

Calculate

0К 🗸

1 of 3 pages

Clear Filters

Apply Filters

Activate

Apply Filters

Primary Organization

Contains

\Organizations\Vendors\M A MORTENSON COMPANY

\Organizations\Vendors\MECCOR INDUSTRIES

\Organizations\Vendors\STR PARTNERS LLC

\Organizations\Vendors\KELSO-BURNETT CO

\Organizations\Vendors\BEHLES & BEHLES

\Organizations\Vendors\HOLABIRD & ROOT LLC

Add

х

Remove

 $\overline{\mathbf{T}}$

☆

Save Save & Close More

Cancel \times

☆

Clear Filters

G

Add Person

G

 $\overline{\gamma}$

rk Phone

Contains

847-676

312-464

847-472

224-201

847-624

312-357

212-941

•

▼ PROCESS

9) Click the Add Person button

<<Upon clicking, the **Contact Search** pop-up will open>>

- 10) Use the drop-down menu to select the **External Contacts**
- 11) Use the available Column Headers / Search Fields to sort and filter the list of contacts to locate the desired contact
- 12) Once you have located the desired contact, click on the corresponding **check boxes**
- 13) Click OK to select

Role External Contact Contains 10 \sim Manager Name Title **Project Director** Contains Contains Project Primary Manager Abney,Kim Project Executive Items per page: 10 🗸 1 - 3 Architect Armbrust,Alan Baade.Tom Construction Mana... Contacts Description Bedore,Chris Project Engineer Font Family + Font Size Paragraph

Items per page: 50

٦

Capital Project: 1001814-Law AV Infra Upgrade 2022

🔏 🗈 🛍 🛍 🖉 💌 🗚 🎎

Contacts

(Optional): Maintain a list of Contacts and their roles for the Capital Project.

NOW VIEWING

General Scope Schedule Budget Procurement Cash Flow Contacts Closeout Security Notifications Notes & Docume

PROJECT RECORD > CONTACTS TAB

Pricipal

Architect

Architect

V IMPORTANT

For additional information about adding contacts to projects, please refer to the Manage External Contacts OR Contacts Quick Add job guides. Behles.Joe

Behounek, Jan

Blair Donald

 \sim

1 - 50 of 109 items

NOW VIEWING PROJECT RECORD > CONTACTS TAB

▼ PROCESS

V IMPORTANT

For additional information about adding contacts to projects using the **Contacts Quick** Add function, please refer to the **Contacts Quick Add** job guides.

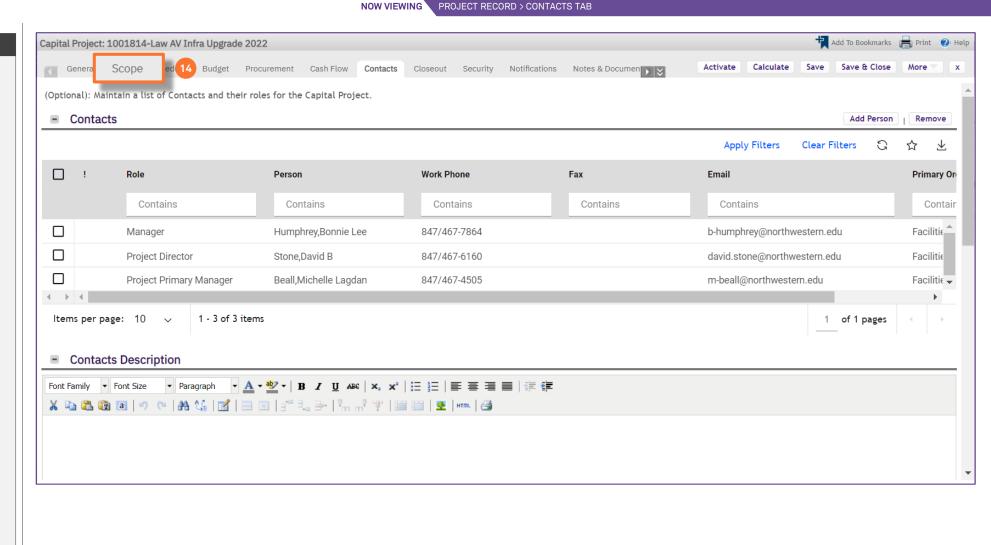
	rthwestern FACILITIES CONNECT						í	8
ය Ľ	Contacts Description Font Family Font Size Paragraph	• <u>A</u> • ³⁰ / ₂ • B <i>I</i> <u>U</u> Asc ×, × ² ⊟						•
б 9 «		≝ ⊒ ≡ 3° 3₂ ∋ ¹ m m ³ ¥ 1⊞ 8						
х Ю								
	For some roles, you can assign only c	one contact.						
	* Role	* Name	Organization	Work phone	Fax	Email		
	Project Director	Type to search 					•	
	Project Primary Manager	Type to search 					•	
						N	lew row 🕂	

▼ PROCESS

 Once all the necessary Contacts have been added, update the information on the Scope tab

• Click the Scope tab

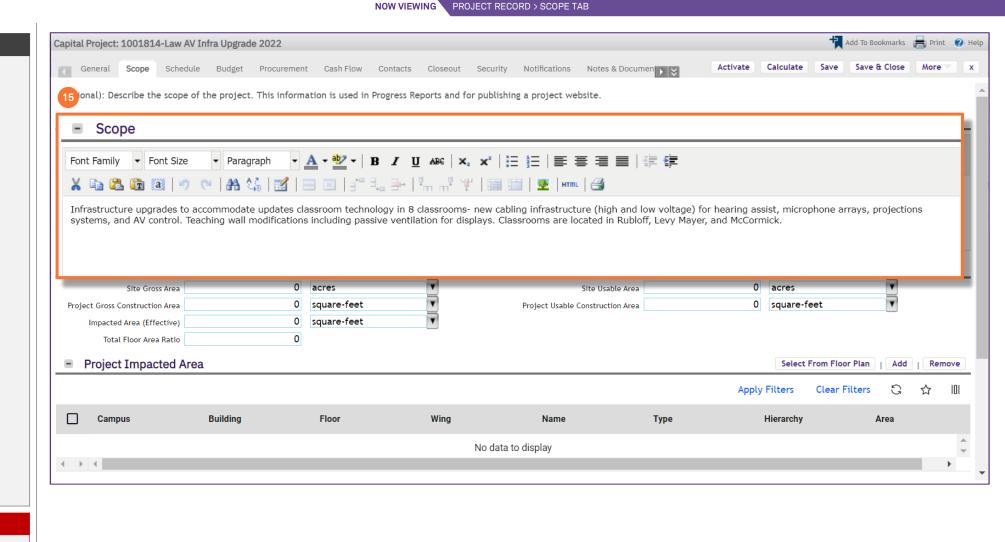
<<Upon clicking, the Scope tab will open in the same screen>>





▼ PROCESS

15) Enter the **Project Description** in the **text box** of the Scope section



V IMPORTANT

 It is important to save the project as you make any changes using the Save button.

NOW VIEWING HOME > CREATE A CAPITAL PROJECT (CONTACTS TAB)

▼ PROCESS

- 16) Scroll down to the **Project Impacted Area** section
 - Click the Add button

<<Upon clicking, the **All Locations** search pop-up will open>>

- 17) Use the available **Column Headers / Search Fields** to sort and filter the list of locations to find the desired Building, Floor(s), or Space(s)
- 18) Once you have found the desired locations, click on the corresponding **check boxes**

19) Click **OK** to select

<<Repeat for <u>all</u> impacted spaces or floors>>

V IMPORTANT

• It is important to save the project as you make any changes using the **Save** button.

pital Project: 10018	14-Law AV Infra Upgrade	2022			4	Add To Bookmarks 🖶 Print 🥝
General Scope	Schedule Budget	Procurement Cash Flow C	contacts Closeout Security	Notifications Notes & Documen	Activate Calculate Save	Save & Close More
Site Informa	ation					
Site G	ross Area	0 acres	Y	Site Usable Area	0 acres	T
Project Gross Construc		0 square-feet	T	Project Usable Construction Area	0 square-feet	٣
Impacted Area (E		0 square-feet	۲			
Total Floor A		0				
Project Imp	acted Area				Select From Fl	oor Plan Add Remove
					Apply Filters Clear	r Filters 🕄 ☆ 🔟
					19 ОК 🗸 Са	incel ×
All	Locations			Apply Filter	rs Clear Filters 🕃	☆ ⊻
	0	Defilition	F lass			~ _ ,
of 0 ite	Campus	Building	Floor	Wing	Name ype	
Par	Contains	Contains	Contains	Contains	Contains Contai	ns
Total	Chicago Campus	Gary Law Library		Gary	Law Library Building	A
landicap	Chicago Campus	Gary Law Library	01	01	Floor	
18	Chicago Campus	Gary Law Library	01	0011	9 Space	
	Chicago Campus	Gary Law Library	01	0012	20 Space	
	Chicago Campus	Gary Law Library	01	0012	20A Space	
	Chicago Campus	Gary Law Library	01	0012	20B Space	
() ()	Chicado Campus	Garv I aw I ibrarv	01	0015	21 Space	* }
ltem	ns per page: 50 🔨	 1 - 50 of 128 items 			1 of 3 pages	•

🕂 Add To Bookmarks 📄 Print 🕐 Help

x

NOW VIEWING PROJECT RECORD > SCOPE TAB

Proje	Site Gross Area ct Gross Construction Area	0 40816.9909	acres square-feet	V V	Site Usable Area		acres v square-feet v
20	Impacted Area (Effectiv	ve) 408	16.9909 square-	feet	V		
= F	Project Impacted Ar	ea					Select From Floor Plan Add
						Apply Filters	Clear Filters Ġ 🏠
	Campus	Building	Floor	Wing	Name	Туре	Hierarchy
	Chicago Campus	Gary Law Library			Gary Law Library	Project Impacted Area	Locations\Chica
. ▲ ►							
	of 1 items Parking						
<u> </u>	Parking Design	V			Parking Ratio	0	
	otal Parking Spaces	0			Covered Parking Space	0	
т							

▼ PROCESS

20) Once you add the add the Impacted Area the square-footage information is automatically calculated under the Site Information section

Capital Project: 1001814-Law AV Infra Upgrade 2022

V IMPORTANT

• It is important to save the project as you make any changes using the **Save** button.

				NOV	VVIEWING PROJEC	T RECORD > SCOPE TAB					
P R O C E S S	Capital F	Project: 1001814-La	w AV Infra Upgrade 202	22					Add To Bo	ookmarks 🖶 Prir	nt 🕐 H
Dnce all the Scope information has been added, click on the Schedule tab	(Option S Font Fa K	al): Describe the sco Cope mily Font Size (a) (a) (a) (a) (a)	ope of the project. This Paragraph	· information is used in Prog • ≝ - B Z U ABC × ■ ∃ = ∃_a 글 + ™ m [®] 1	ress Reports and for pu x ² := }= = = } := 1 ↓ := 1	E = = = (F		Activate Calculate		& Close More	
				lassrooms are located in Rublof	f, Levy Mayer, and McCor	mick.					
	modific				f, Levy Mayer, and McCor	mick.				_	
	modific	ations including passiv	e ventilation for displays. C	lassrooms are located in Rublof	f, Levy Mayer, and McCor	mick. Site Usable A	rea	0 acres		Ţ	
	modific S	ations including passive	e ventilation for displays. C	0 acres 0 square-feet	f, Levy Mayer, and McCor			0 acres 0 square-	feet	Y	
	modific S Project	ations including passive ite Information Site Gross Are	e ventilation for displays. C	0 acres	f, Levy Mayer, and McCor	Site Usable A			feet	Y	
	modific S Project	ite Information Site Gross Are t Gross Construction Are	e ventilation for displays. C	0 acres 0 square-feet	f, Levy Mayer, and McCor	Site Usable A			feet	Y	
	Project	ite Information Site Gross Are t Gross Construction Are Impacted Area (Effective	e ventilation for displays. C ea ea e)	0 acres 0 square-feet 0 square-feet	f, Levy Mayer, and McCor	Site Usable A		0 square-	feet From Floor Plan	Y Y Add Ret	move
	Project	ite Information Site Gross Are t Gross Construction Are impacted Area (Effective Total Floor Area Rat	e ventilation for displays. C ea ea e)	0 acres 0 square-feet 0 square-feet	f, Levy Mayer, and McCor	Site Usable A		0 square-		▼ ▼ I Add I Ret	
	Project	ite Information Site Gross Are t Gross Construction Are impacted Area (Effective Total Floor Area Rat	e ventilation for displays. C ea ea e)	0 acres 0 square-feet 0 square-feet	f, Levy Mayer, and McCor	Site Usable A		0 square- Select	From Floor Plan		
	Project	ite Information Site Gross Are t Gross Construction Are Impacted Area (Effective Total Floor Area Rat Project Impacted	e ventilation for displays. C	0 acres 0 square-feet 0 square-feet 0	Wing	Site Usable A Project Usable Construction A	rea	0 square- Select Apply Filters	From Floor Plan	G 🕁	move [0]

V IMPORTANT

• It is important to save the project as you make any changes using the **Save** button.

🕂 Add To Bookmarks 📕 Print 🕐 Help

	Λ	\mathcal{V}	
0	(1)	Ľ	
1	2	2	Γ
		1	

	NOW VIEWING	PROJECT RECORD	> SCHEDULE TAE
--	-------------	----------------	----------------

▼ PROCESS

- 22) Adjust the Schedule dates as needed,
 - i.e., Plan Start, Plan End or Phase dates

Capital Project: 1001814-Law AV Infra Upgrade 2022

- Sı	ımma	arv												
		t 07/08	3/2022					25	Plan End					25
Act	ual Stai	t						25	Actual End					25
alcula	ted Stai	t 07/08	3/2022						Calculated End	10/25/2022				
\star Ti	me Zon	e (GMT	-6) Central	Time (US, C	Canada) [US/Ce	ntral]		ρ	\star Calculate Project From	Start				
	¢		Gantt 9 🔶 🎼 📑 Task Name		Zoom to mon		• 🗣 🗆 Show I Planned End		i Planned Duration	То	July 2022	August 202	2 Septemb	ber 2022
	🤹 🤹 #	ID 🖯	¶ ┿ I∓ I	ę	Planned Sta	rt ∲	Planned End	ę	Planned Duration		July 2022	August 202	2 Septemb	ber 2022
	∳ # ≑ 0		9 🕂 🎼 Task Name Phase 0.1	e 0 Initial Rec	Planned Sta	rt	Planned End 07/26/2022 1	4:56:3, 25	Planned Duration 2 Weeks 3 Days 23 H		July 2022	August 202	2 Septemi	ber 2022
⊘		ID ⊜ 85470	Task Name Phase 0.1 Phase 1.1	e 0 Initial Rec	Planned Sta 07/08/2022	rt	Planned End 07/26/2022 1 08/09/2022 1	.4:56:3• 25 .4:56:3• 25	Planned Duration 2 Weeks 3 Days 23 H 2 Weeks	loui 8(July 2022	August 202	2 Septemi	ber 2022
2 2 2		ID 0 2 85470 85470	Task Name Phase 0.1 Phase 1.1 Phase 2.1	€ 0 Initial Rec 0 Feasibility 0 Design	Planned Sta 07/08/2022 : 07/26/2022 : 08/09/2022 :	rt 14:56:3, 25 14:56:3, 25 14:56:3, 25	Planned End 07/26/2022 1 08/09/2022 1 08/29/2022 1	€ 4:56:3 [,] 25 4:56:3 [,] 25 4:56:3 [,] 25	Planned Duration 2 Weeks 3 Days 23 H	loui 8(8(July 2022	August 202	2 Septemi	ber 2022
2 2 2 2		ID € 7 85470 85470 85470	Task Name Task Name Phase 0. Phase 1. Phase 1. Phase 2. Phase 3.	€ 0 Initial Rec 0 Feasibility 0 Design 0 Construct	Planned Sta 07/08/2022 : 07/26/2022 : 08/09/2022 : t 08/29/2022 :	rt ↓4:56:3, 25 ↓4:56:3, 25 ↓4:56:3, 25 ↓4:56:3, 25	Planned End 07/26/2022 1 08/09/2022 1 08/29/2022 1 09/13/2022 1	4:56:3, 25 4:56:3, 25 4:56:3, 25 4:56:3, 25	Planned Duration2 Weeks 3 Days 23 H2 Weeks2 Weeks2 Weeks 6 Days	loui 8(8(8(July 2022	August 202	2 Septemt	ber 2022
		ID = 85470 85470 85470 85470 85470	Task Name Task Name Phase 0.0 Phase 1.0 Phase 2.0 Phase 3.0 Phase 4.0	€ 0 Initial Rec 0 Feasibility 0 Design 0 Construct 0 Construct	Planned Sta 07/08/2022 07/26/2022 08/09/2022 08/29/2022 t 08/29/2022	rt 14:56:3, 23 14:56:3, 23 14:56:3, 23 14:56:3, 23 14:56:3, 23	Planned End 07/26/2022 1 08/09/2022 1 08/29/2022 1 09/13/2022 1 09/27/2022 1	4:56:3, 25 4:56:3, 25 4:56:3, 25 4:56:3, 25 4:56:3, 25 4:56:3, 25	Planned Duration2 Weeks 3 Days 23 H2 Weeks2 Weeks2 Weeks 6 Days2 Weeks 23 Hours	loui 8(8(8(8(0urs 8(July 2022	August 202	2 Septeml	ber 2022 ++

- For additional information about the Gantt Chart, please refer to the Gantt Chart Functionality job guide.
- For additional information about how to request Work Tasks and POs, please refer to the **Request Procedures** job guide attached to the Facilities Finance email.

NOW VIEWING	PROJECT RECORD	> SCHEDULE TA
-------------	----------------	---------------

edule Budget P	Procurement Cash Flow	Contacts Closeout	Security Notifications	Notes 1 2	Activate	Calcu 23 Save	ve & Close Mor
nformation concern	ing the project schedule	, project tasks and assum	ptions.				
2		25 🖸	Plan End				
		25	Actual End				
2			Calculated End	10/25/202	2		
entral Time (US, Ca	anada) [US/Central]	<u>ب</u> ۵	\star Calculate Project From	Start			
		📢 🖓 🗆 Show Baseline					
	Coom to mont 🖻 🔍 🗬 Planned Start	Planned End	■ () Planned Duration	То	July 2022	August 2022	September 2022
Name 🔤	Planned Start		Planned Duration		July 2022	August 2022	September 2022
Name 🗧	Planned Start 07/08/2022 14:56:3	Planned End	 Planned Duration 2 Weeks 3 Days 23 H 		July 2022	August 2022	September 2022
Name and the set of th	Planned Start 07/08/2022 14:56:3 2 07/26/2022 14:56:3 2	Planned End 07/26/2022 14:56:34	 Planned Duration 2 Weeks 3 Days 23 H 2 Weeks 	loui 8(July 2022	August 2022	September 2022
Name and the set of th	Planned Start 07/08/2022 14:56:3. 07/26/2022 14:56:3. 08/09/2022 14:56:3.	 Planned End 07/26/2022 14:56:34 08/09/2022 14:56:34 	 Planned Duration 2 Weeks 3 Days 23 H 2 Weeks 2 Weeks 2 Weeks 6 Days 	loui 8(8(July 2022	August 2022	September 2022
Name hase 0.0 Initial Rec hase 1.0 Feasibility hase 2.0 Design hase 3.0 Construct	Planned Start 07/08/2022 14:56:3. 07/26/2022 14:56:3. 08/09/2022 14:56:3. 08/29/2022 14:56:3.	 Planned End 07/26/2022 14:56:3⁴ 08/09/2022 14:56:3⁴ 08/29/2022 14:56:3⁴ 	 Planned Duration 2 Weeks 3 Days 23 F 2 Weeks 2 Weeks 2 Weeks 6 Days 2 Weeks 23 Hours 	loui 8(8(8(8(July 2022	August 2022	September 2022
Name hase 0.0 Initial Rec hase 1.0 Feasibility hase 2.0 Design hase 3.0 Construct hase 4.0 Construct	Planned Start 07/08/2022 14:56:3. 07/26/2022 14:56:3. 08/09/2022 14:56:3. 08/29/2022 14:56:3. 09/13/2022 14:56:3.	Planned End 07/26/2022 14:56:3* 08/09/2022 14:56:3* 08/29/2022 14:56:3* 09/13/2022 14:56:3:	 Planned Duration 2 Weeks 3 Days 23 F 2 Weeks 2 Weeks 6 Days 2 Weeks 23 Hours 1 Week 6 Days 23 F 	Hour 8(8(8(8(burs 8(July 2022	August 2022	September 2022
	2	2 2 entral Time (US, Canada) [US/Central]	2 25 2 2 entral Time (US, Canada) [US/Central] \wp 2	2 Actual End Calculated End entral Time (US, Canada) [US/Central] P $region * Calculate Project From$	2 Plan End 2 Actual End 2 Calculated End 10/25/202 entral Time (US, Canada) [US/Central]	2 Plan End 2 Plan End 2 Actual End 2 Calculated End 10/25/2022 entral Time (US, Canada) [US/Central] P S * Calculate Project From	2 Plan End 2 Plan End 2 Actual End 2 Calculated End 10/25/2022 entral Time (US, Canada) [US/Central] \swarrow Calculate Project From

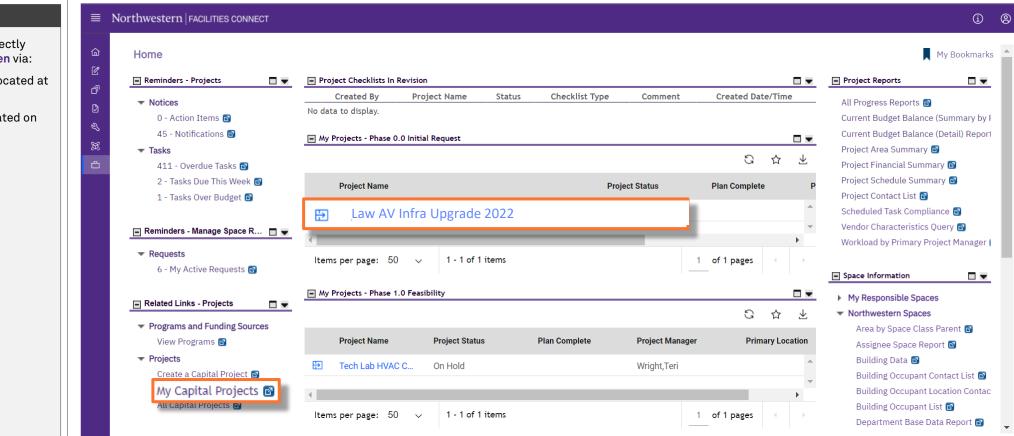
▼ PROCESS

Once you add all necessary updates to the Project Record,

23) Click the Save button

24) Click the Activate button

NOW VIEWING HOME SCREEN (COMPANY FOCUS)



▼ PROCESS

The saved project is now accessible directly from the Facilities Connect Home Screen via:

• The 'My Projects' Phase portlets (located at the center of the screen), or

• The My Capital Projects menu (located on the left side of screen)