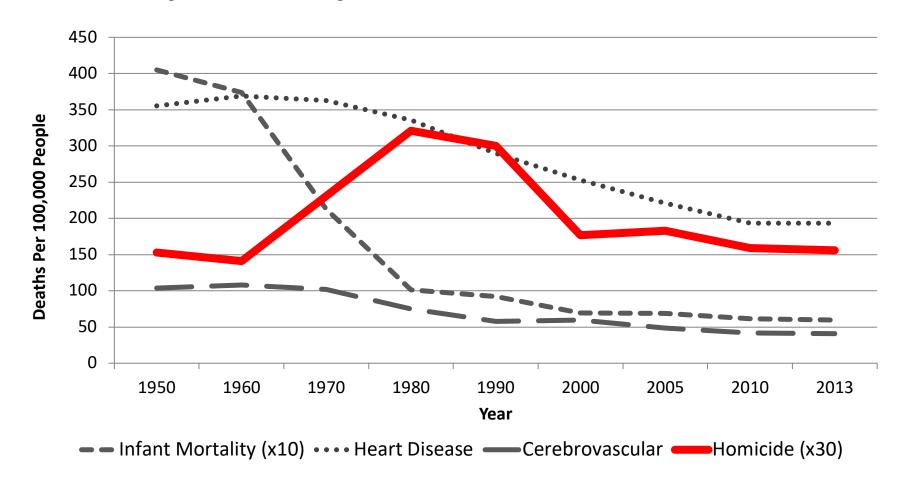
Promising Strategies for Reducing Crime and Dropouts for At-Risk Students in Chicago

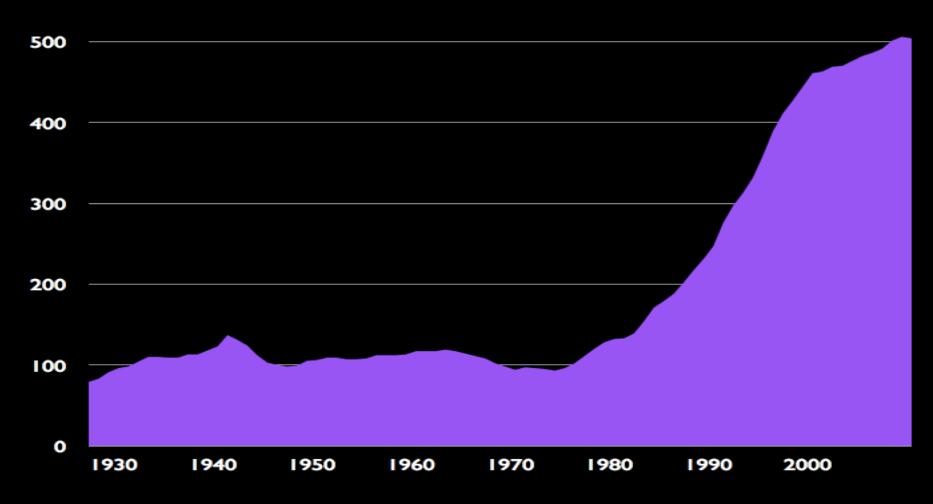
Jonathan Guryan, Northwestern University, IPR

Mortality Rate by Cause of Death, 1950-2013








U.S. incarceration rate, 1925-2008 prisoners per 100,000 population



A different view of why people commit crime















Study 2: 2013-15

Becoming a Man (Youth Guidance)

• 2,064 male 9th and 10th graders, 9 CPS high schools



Stop, Look, and Listen in the JTDC

Randomized 5,728 male admissions to the facility

Now that it's 2018...

Study 1: 2009-10

Long-term follow-up data



\$

\$\$\$\$\$\$ \$\$\$\$\$\$ \$\$\$\$\$\$ \$\$\$\$\$\$ \$\$\$\$\$\$

Cost

Benefit

"20 percent of our residents are criminals, they just need to be locked up. But the other 80 percent, I always tell them – if I could give them back just ten minutes of their lives, most of them wouldn't be here."

- Juvenile Temporary Detention Center staff member



Thank you.